Fruit Match-Up & Memory

For more Montessori Printables, visit 1+1+1=1 Montessori Printables

Match-Up games are a <u>Montessori</u> based idea, with the goal of improving a child's visual discrimination abilities. I have added in the names of the objects to bring print awareness in also. You may choose not to use the print, by trimming off the words at the bottom of the game boards and using the non-labeled cards.

Options


Match-Up


- ~Print one set of fruit {either with or without words}, on cardstock, laminated if possible. Cut out the squares.
- ~Print each game board, on cardstock and laminated if possible. Leave game board whole.
- ~Give your child one game board at a time and increase difficulty depending on his/her age.
- ~Give your child a fruit card and have him/her find the matching fruit and place it underneath in the empty square.
- ~Your child is successful when all fruits are matched up!

Memory

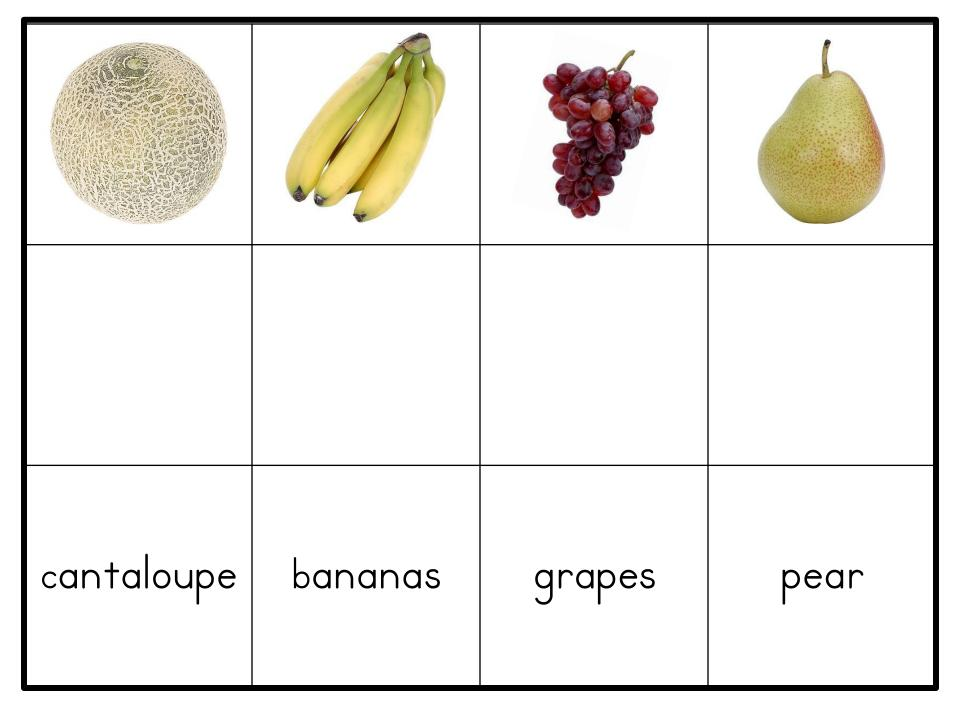
- ~Print two sets of fruit, I use one with words and one without words.
- ~Start with just a few sets and work your way up to the entire set.

The images are from the Tot School Printables vocabulary development cards. Visit <u>Tot School Printables</u> for more free printables to use with your young child!





peach	watermelon	coconut	lemon



pineapple	strawberry	kiwi	orange